



Pot and pan washer double skin with drain pump heat recovery system 55x61 - 400 V

Model SAP Code 00011968



- Display type: LCD multifunction display
- Number of programs: 11
- Number of skin: 2
- Door clear height [mm]: 650
- Rack size [mm]: 560 x 630
- Water consumption of the washing cycle [l/basket]: 3
- Detergent and rinse pump system: ProDose accurate dosing with a peristaltic pump
- Wash pump type: two-way DuoFlow
- Self-cleaning cycle: Yes
- Drain filter: Evolution3 double filtration with electronically controlled partial discharge before the rinsing phase ensures 0% loss of clean water to waste

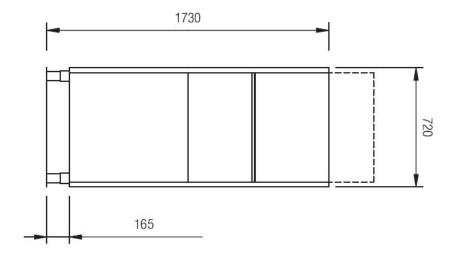
SAP Code	00011968	Power electric [kW]	10.500
Net Width [mm]	782	Loading	400 V / 3N - 50 Hz
Net Depth [mm]	719	Water consumption of the washing cycle [l/basket]	3
Net Height [mm]	1956	Door clear height [mm]	650
Net Weight [kg]	174.00	Rack size [mm]	560 x 630

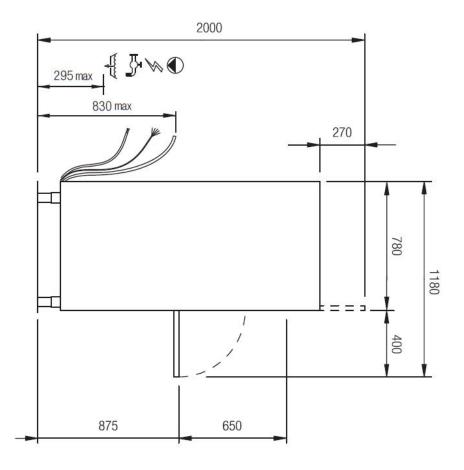


Technical drawing

Pot and pan washer double skin with drain pump heat recovery system 55x61 - 400 V

Model SAP Code 00011968









Pot and pan washer double skin with drain pump heat recovery system 55x61 - 400 V

Model SAP Code 00011968

Stainless steel outer shell construction

round construction with stainless steel, rounded edges, Deep-drawn bathtub

- easy cleaning, high hygiene standard, long service life
- 2 Stainless steel washing arms
 upper and lower arms with stainless steel, separated for washing and rinsing, triple upper arm
 - easy and safe handling during cleaning; higher user comfort
- **S** LED Display smartScreen, a large color graphic display showing the
 - washing progress

 easy control of the dishwasher operation
 - continuous information on the status of the wash cycle
 - diagnostics in the event of a fault
 - Double pump
 unique two-way DuoFlow pump
 - distributes the water pressure evenly between the upper and lower arms; no noise; allows the use of a weaker pump
- Detergent dispensers

two detergent and rinse aid dispensers

- precise chemical dosing by ProDose precise dosing system for detergent and rinse aid by peristaltic pump setting of values via control panel
- Double filter system

 the chamber filter and the waste filter together with the ArchiMedes system provide a discharge system with increased water purification efficiency
 - higher washing efficiency; longer life of the washing bath
- Energy saving
 energy saving energy saving system due to lowering the
 temperature of the boiler
 - cost saving

Protection of fragile dishes

softstart system for gradual start of washing programs to protect fragile dishes

- protects stemmed glasses and other fragile utensils
- **Double shell construction**stainless steel construction with insulated double jacket
 - quiet operationenergy saving
- Fast heating
 performance management allows the current running of the boiler and basins body
 - quick first warm-up of the dishwasher
 - smooth operation
- Air break tank

the open system of the boiler rinse, in cooperation with the rinse pump, ensures a constant pressure and temperature of the rinse

- possibility to use in HACCP systems water temperature suitable for sterilization
- Possibility of recovery saving up to 40% of boiler energy

improves the comfort environment of the workplace environment without steam saves water

 saving on energy and water costs; environmentally friendly system; safe system; pleasant workplace



Technical parameters

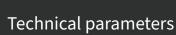
Pot and pan washer double skin with drain pump heat recovery system 55x61 - 400 V				
Model SAP Code	00011968			
1. SAP Code: 00011968	15. Number of programs:			
2. Net Width [mm]: 782	16. Opening of device: Tilting down			
3. Net Depth [mm]: 719	17. Door clear height [mm]: 650			
4. Net Height [mm]: 1956	18. Inlet pressure [bar]:			
5. Net Weight [kg]: 174.00	19. Adjustable feet: Yes			
6. Gross Width [mm]: 870	20. Number of skin:			
7. Gross depth [mm]: 890	21. Self-cleaning cycle: Yes			
8. Gross Height [mm]: 2200	22. Number of arms for both rinsing and washing:			
9. Gross Weight [kg]: 183.00	23. Arm connection: Click-clack - easy removal with one hand			
10. Device type: Electric unit	24. Washing arm type: Rotating trident			
11. Control type: Digital	25. Washing arm material: Composite			
12. Material: AISI 304	26. Atmospheric boiler with rinse pump: Yes			
13. Power electric [kW]: 10.500	27. Rinsing arm type: Rotating trident			

14. Loading:

400 V / 3N - 50 Hz

28. Rinsing arm material:

Composite





Pot and pan washer double skin with drain pump heat recovery system 55x61 - 400 V

Model SAP Code 00011968

29. Deep drawn tank:

Yes

30. Rack support:

Pressed

31. Tank surface strainers:

stainless steel

32. Drain filter:

Evolution3 - double filtration with electronically controlled partial discharge before the rinsing phase ensures 0% loss of clean water to waste

33. Thermostop:

Yes

34. Boiler thermostat adjust:

Yes

35. Detergent and rinse pump system:

ProDose - accurate dosing with a peristaltic pump

36. Energy Saving system:

EnergySaving - Energy saving system due to lowering the boiler temperature

37. Rinse system:

ProRinse - composite arms common for rinsing and washing with geometry for spraying water in thin jets directly against the dishes, the rinsing pump ensures constant pressure

38. Heating system:

HotWash - System of simultaneous operation of the heating element of the bath and the boiler, reducing the time for starting the next cycle

49. Detergent dispenser:

Yes

39. Quick heating system:

QuickReady - System for rapid heating of water in the tank

40. Heat recovery:

1 copper-aluminum battery - saving up to 40% of the energy needed to heat the water in the boiler, at the same time, by absorbing the released steam, it eliminates the need to use a hood

41. Hot water electric valve:

Yes

42. Closing door system:

ProSoft - Reduces noise, dampens the door stop, which could cause damage to dishes

43. Rack size [mm]:

560 x 630

44. Display type:

LCD multifunction display

45. USB port:

Yes, for Firmware actualisation

46. Drain pump:

Yes

47. Self-diagnostics:

Yes

48. Wash pump type:

two-way - DuoFlow

57. Program ProFessional 10:

Yes



Technical parameters

56. Program ProFessional 8:

Yes

Pot and pan washer double skin with drain pump heat recovery system 55x61 - 400 V				
Model	SAP Code	00011968		
50. Rinse aid dispenser: Yes		58. Program ProClean: Yes		
51. Water consumption of the washing cycle [l/basket]:		59. Program ProDrain: Yes		
52. Additional information: The product comes with 1x RM Clean+ 12 kg (00012271) and 1x RM Rinse+ 10 kg (00012273) for free		60. Program ProEco: Yes		
53. Program ProFessional 2: Yes		61. Program ProLong: Yes		
54. Program ProFessional 4: Yes		62. Program ProActive 5: Yes		
55. Program ProFessional 6: Yes		63. Program ProActive 7: Yes		

tel.: +420 381 582 284 e-mail: rmgastro@rmgastro.com web: www.rmgastro.com